ISSN 2348 - 8034 Impact Factor-4.022

# GLOBAL JOURNAL OF ENGINEERING SCIENCE AND RESEARCHES

# ANALYSIS OF IMAGE FEATURE SELECTION USING GROUP STRUCTURE

Ms. Namrata Naik\*1, Prof. Jayant Rohankar² and Prof. Jayant Adhikari³

\*1,2,3TGPCET Mohgoan Nagpur

## **ABSTRACT**

Information mining has turned into an intriguing exploration subject in years. Information mining manages substantial measure of database. Taking care of substantial measure of dataset may make a few issues. This issue can be overcome by utilizing highlight determination technique. Highlight determination is a stage to choose an ideal subset from unique list of capabilities. Highlight determination is used keeping in mind the end goal to decrease dimensionality by taking out unessential and repetitive elements. The hidden structure has been overlooked by the past element determination strategy and it decides the component exclusively. Essentially softening gathering structure up highlight determination may debase execution. Considering this, gathering highlight determination strategy for the gathering structure might be figured. It plays out the assignment for arrangement reason for gathering structure system. Bunch highlight choice will enhance exactness and may accomplish generally better arrangement execution.

**Keywords**: Group Structure, Image Feature etc.

#### 1. INTRODUCTION

The worldwide component space has be accomplished ahead of time. In certifiable applications, the components are really produced powerfully. To incite the first brilliant picture from the corrupted picture is the essential rule of picture rebuilding.

Along these lines, it is important to perform highlight choice by their entry, which is alluded to as online component choice. The primary point of preference of online element determination is its time productivity and reasonable for online applications, consequently, it has developed as an imperative subject. Online element choice expect that elements stream into the model one by one powerfully. The component choice is performed by the landing of elements.

The gathering data can be considered as a kind of earlier learning on the association of the elements, and it is hard to be found from simply information and marks. In this manner, performing choice on highlight gatherings can perform superior to anything perform choice on elements separately. Subsequently, we first figure the issue as online gathering highlight choice. There are two difficulties for this issue: 1) the components are created progressively; 2) they are with gathering structure. To the best of our insight. We propose a novel measure in view of ghostly examination. The basis is turned out to be proficient in the online intra-bunch highlight choice. To get advantage from the relationship among elements from gatherings, we utilize a meager relapse model Lasso for the online between gathering highlight determination. It is the first occasion when that the inadequate model Lasso is utilized in the dynamic component determination.

#### 2. GENERAL APPROACHES FOR FEATURE SELECTION

There are 3 types of approaches for feature selection namely filter, wrapper, embedded method.

**Filter method**: Channel technique does not include a learning calculation for measuring highlight subset [6]. It is quick and effective for calculation .channel technique can neglect to choose the component that are not advantageous without anyone else's input but rather can be extremely helpful when join with others. Channel strategy assesses the element by offering positions to their assessment esteem. In channel strategy it assesses the connection between's the elements by utilizing criteria, for example, common data, most extreme length, greatest importance min repetition (mRMR), PCA.





ISSN 2348 - 8034 Impact Factor-4.022



Figure 1.2 Filter approach

## 3. GROUP FEATURE SELECTION

Bunch highlight choice consider the issue that element have certain gathering structure, which is successful in numerous certifiable application and its basic illustration is multifaceted Analysis of difference (ANOVA). ANOVA is an arrangement of learning model connected to look at the distinction among gathering implies and corresponded systems that is variety among and between the gatherings. Highlight choice strategy can proficiently perform highlight determination from a given hopeful list of capabilities. In any case, without considering bunch structure, they generally attempt to choose highlight with little rate (scantily) just at individual element level. Selecting highlight with little rate both at gathering level than individual level is more ideal when gathering structure exist.

Bunch highlight determination addresses the issue of selecting the elements from gathering. Highlight choice strategy assesses or select element independently and abstains from selecting highlight from gatherings. It is constantly better to choose highlights from gathering instead of selecting highlight exclusively [7]. Which help to expansions precision and lessens the ideal opportunity for computational. Finding the critical exploratory is dependably as point in highlight choice, where exploratory component is appeared by a gathering of info variable. In this manner sometimes finding and vital element relates to the assessing a gathering of highlight. The gathering of variable must exploit bunch structure while selecting a vital variable.

## 4. LITERATURE SURVEY

J. Wang, Z.Q. Zhao, X. Hu, Y.M. Cheung, M. Wang, and X. Wu [1] propose an online element determination where highlight land in element way it involves two phase highlight choice, in first stage it play out the element choice inside the gatherings to choose a discriminative component in every gathering, and in second stage it play out the element choice between the gatherings by utilizing a LASSO which have a tendency to chooses an ideal sub set of elements.

Haiguang Li, Xindong Wu, Zhao Li, Wei ding [2] focused at the issue where highlight forces certain gathering structure in spilling include and consider where not all the elements are introduced ahead of time for highlight choice. They play out the component choice both at individual level and gathering level element determination. This can choose the component from critical gathering and select the element either at individual element level or gathering highlight level or both.

M. Yuan and Y. Lin [3] chips away at relapse issue to choose a gathering of highlight to discover the subset of critical variable that accomplish productive expectation. It consider the gathering rope i.e., an expansion of tether. They analyze the LARS calculation and non-negative garrote calculation. The relapse technique is utilized to choose an individual variable beat than the conventional in reverse end strategy.

H. Yang, Z. Xu, I. Lord, and M. R. Lyu [4]Have built up an online gathering rope calculation to discover fundamental exploratory element or variable in gathering way and demonstrates the disadvantage of customary clump mode bunch rope calculation .where information are given ahead of time, and can deal with the information which have a few hundreds or thousands occurrence this impediment of cluster method of gathering LASSO with sparsely by selecting a component in gathering level and give a nearby –form answer for gathering rope with L1 regularization





ISSN 2348 - 8034 Impact Factor-4.022

Lei Yuan, Jun Liu, and Jieping Ye [5]has propose the covering bunch tether which is an augmentation of rope, it make utilization of L1 standard regularization and L2-standard for gathering highlights for the covering bunch by utilizing Accelerated angle drop (AGD)method. A minimal effort preparing methodology is created to recognize and to evacuate the zero gatherings in proximal operation.

S. Xiang, X. T. Shen, and J. P. Ye [6] investigated the non-curved methodology of meager gathering highlights choice for acquiring the fundamental gathering structure all the while performs highlight determination together. The scanty gathering model has a tendency to choose the component both at individual level and gathering level. The creator perform scanty gathering highlight choice by utilizing obliged non curved strategy to streamline L0-model of regularization standard which introduce an effective advancement calculation, for example, Accelerated inclination technique, and exhibit the distinction amongst arched and non-raised methodologies.

Zheng Zhao, Lei Wang, S, Huan Liu, and Jieping Ye [7] focuses on the element that safeguard similitude among the components. While the disadvantage of this strategy it is not ready to handle the excess among the components. To discover the productivity and viability of highlight it utilized sparse different yield relapse detailing with L2 standard requirement. This technique comprise of three diverse calculation at first stage it apply the advances determination approach utilizing Nesterov's strategy the second stage takes care of the improvement issue and the third stage utilized gathering LAR

Ce Zhang, Hung Ngo, Xuan Long Nguyen [8] acquaints a strategy with assess the elements in parallel. Bunch testing hypothesis is utilized for selecting a component where the test for randomization is performed in parallel. The scoring capacity is connected to discover the importance of highlight for undertaking to be characterized. The parallel element determination procedures are partitioned in 3 segment 1) Test outline which demonstrates the gathering of subset of highlight to be tried. 2) Scoring capacity is connected to the elements 3) Apply highlight recognizable proof calculation which distinguishes the last components from the test scores.

Meier L., Van Geer S., and Buhlmann P [9] propose bunch tether for logistic relapse which permit chipping away at the incapacitated issue, it centers for the quick usage of vast scale logistic relapse to manage high dimensional information.

J. Wang and J. Ye [10] takes a shot at relapse method for meager gathering rope. By utilizing L1,L2 standards. It incorporates of two layer highlight choice decrease strategy to assess little rate of highlight both at gathering and individual element level. Which comprise of two phase layers. The main layer finds the dormant gathering and second layer finds the latent element from remaining gatherings. It likewise utilizes screening technique.

Hanchuan Peng, Fuhui Long, and Chris Ding [11] have concentrates on to locate the most extreme importance and least repetition in highlight. They exhibit two phase highlight determination calculation to choose an essential component with less calculation. it consolidate the mRMR calculation and highlight choice technique called wrapper strategy. This uses three distinctive classifier for assignment of highlight.

Guillaume Obozinski, Ben Taskar ,Michael Jordan [12] address the issue of joint component choice toward a gathering of related relapse errand and spotlights on where distinctive target shares the subset of significant elements that are to be chosen from an expansive basic element space. Creators proposed piece insightful boosting plan by augmenting L1 regularization for single errand estimation over multi assignment setting and after that utilizations L2 standard punishing for the total of components. The coefficient of highlight connected with undertaking this connected the strategy on the setting of written by hand character acknowledgments to locate the pertinent components.

Zhao.P., Rocha.G., and Yu. B. [13] proposes the strategy to quantify a wellness of variables from gathering or various leveled structures. The technique utilizes composite supreme punishment capacity CAP. They utilizes standard (L0 standard) and choice of elements which is done in assembled design furthermore includes the



ISSN 2348 - 8034 Impact Factor-4.022

component of when the gatherings covers. Top gives communicating the various leveled connections between the components and utilizations BLASSO calculation for regularization way in LARS-design.

Seyoung Kim, Eric P. Xing [14] consider the element determination issue in multi-assignment relapse of tree structure, a where in highlight choice when gathering of conclusive components is characterized in progressive way the creators characterizes the tree-guided gathering tether which depends on gathering rope punishment. This technique depicts the weighting plan for gatherings in punishment where gatherings are cover. The tree-guided gathering rope assesses the meager estimation of relapse coefficient of structure among the last elements given by the tree.

Yuval Nardi and Alessandro Rinaldo [15] proposes a gathering rope estimator and model choice for highlight choice the covariance shapes a characteristic gathering structure of slightest square issue. This technique ideally characterizes the consistency of elements for the expectation and estimation of the model choice. The gathering rope additionally performs for twofold asymptotic situation.

Volker Roth, Bernd Fischer [16] chip away at to handle amazingly high dimensional information highlight space. They exhibited an effective dynamic arrangement of calculation to manage the issue of Group-LASSO estimation for Generalized Linear Model (GLM) that recognizes all gatherings that are essential elements for dynamic set. The strategy checks the culmination and uniqueness of components.

## 5. DESIGN APPROACH

The figure 3.1 gives the details scenario of proposed group feature selection system which shows the overall way to perform the feature selection and performance analysis on selected features. This approach is further divided in sub-task which is explained in the following sections.

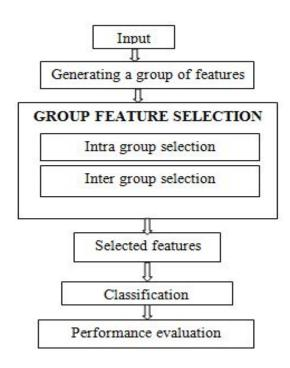


Figure 3.1 Proposed work models

Figure shows our proposed plan of work.



ISSN 2348 - 8034 Impact Factor-4.022

## 6. DATASETS DESCRIPTION

Our initial step is contribution of information sets. For the component choice three information set is utilized to facilitate check the viability of our technique, the datasets are ionosphere, Wdbc, Statlog(heart) are accessible from UCI datasets[5]

- a) Ionosphere information set is a radar dataset, which comprise of 34 occurrence, 34 property and 2 classes this dataset demonstrates some structure of good ionosphere and terrible ionosphere. For the most part in numeric structure.
- b) wdbc is alluded as Wisconsin analytic bosom tumor comprise 30 characteristics and 569 occurrence. There are two classes dangerous and considerate.
- c) The Stat-log dataset is a coronary illness information set comprises of 13 property and 270 occurrences there are two classes. In each of the three dataset there is no any gathering data is given.

Data sets	No of classes	No of instance	No of features
Ionosphere	2	351	34
Wdbc	2	569	30
Statlog(heart)	2	270	13

Table 3.1: Dataset description for dataset used in EGFS

#### 6.1 Group feature selection method

In group feature selection method the offline method is used. Our aim is to find an optimal subset from a group. The EGFS is comprises of following stages

## 6.1.1 Intra group selection

The intra group feature selection is the first stage in group feature selection method. It finds the correlation among the features and selects the discriminative features. In this stage each features is evaluated individually and assign the scores to the feature. For intra group feature selection the weighted mutual information is applied.

# 7. WEIGHTED MUTUAL INFORMATION

The weighted shared data is gotten from the component choice strategy called Mutual data technique. Shared data finds the importance in two arbitrary variable [5]. The element is announced to be immaterial if their shared data discovered zero and shows both the irregular variable are autonomous of each other [6]. To pick up the relationship among the components shared data connected relationship coefficient of highlight and after that it gives the scores to the elements. The element that have the higher esteem or score or over the limit esteem that element will be characterized as a pertinent element. In shared data if the component has higher common data scores portray more data about the element name and shows more significance.

Let assume term Fi and the T is target and the X is the number of count Fi and T co-occurs, Y is the number of count the Fi occurs without T, C is the number of count T occurs without Fi .N is total features. The Mutual information for between one feature Fi and T is considered as.

$$I(Fi, T) = \log$$
 (1)

Evaluated as,

$$I(Fi, T) = log (2)$$

If the value of I(Fi, T) is zero then it shows that they shares no information and considered as irrelevant, to determine the wellness of variable the score is assign to features in two substitute way:

$$I_{avg}(Fi) \qquad (3)$$
 
$$I_{max}(Fi) = \{\} \qquad (4)$$

From equation (3) and equation (4) the feature that have the maximum scores is depict as the relevant in mutual information.



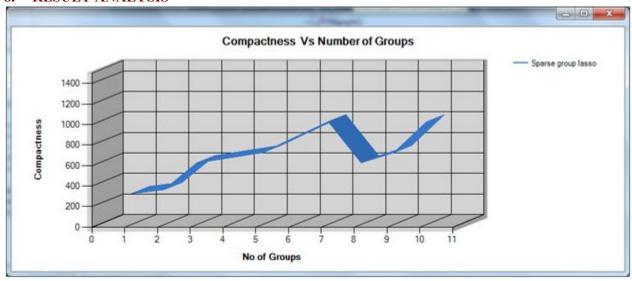


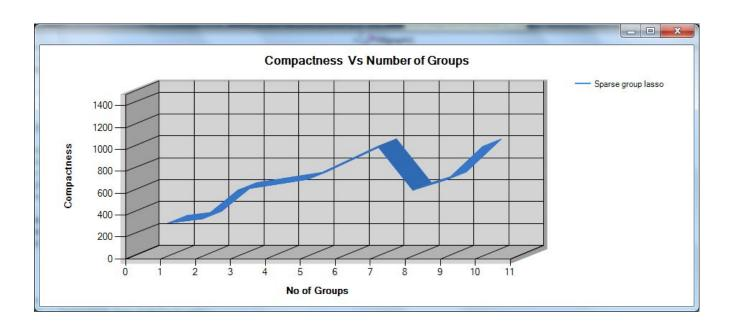
ISSN 2348 - 8034 Impact Factor-4.022

The idea of a weighted form of Mutual Information is driven from mutual information method such as, For each sample sj, is a combination of input value  $F_i$  and target value T, a weight  $w(sj) \ge 0$  is imposed. It is given as  $w I(F_i, T, W) = \log$ 

So the feature can be estimated by using above criteria. The feature that have the higher value or weight or above the threshold value that feature will be defined as a relevant feature. In weighted mutual information if the feature have higher mutual information weight depict more information about the feature label and shows more relevance.

# 8. RESULT ANALYSIS

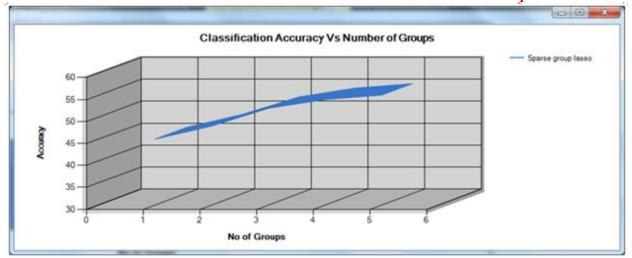


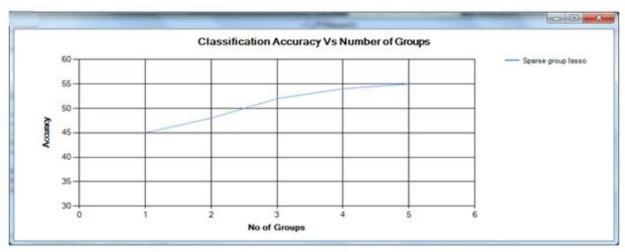






ISSN 2348 - 8034 Impact Factor-4.022





# 9. CONCLUSION

The component determination is a stage to choose an ideal element from unique list of capabilities. It is a proficient strategy to diminish dimensionality and evacuate undesirable information. Bunch structure is an accumulation of elements. It is constantly better to choose highlights from gathering instead of selecting highlight independently. This serves to expansions exactness and reductions computational time. Finding the essential exploratory is dependably as point in highlight choice, where exploratory component is appeared by a gathering of info variable. In this manner now and again finding and imperative element relates to the assessing a gathering of highlight. The gathering of variable must exploit bunch structure while selecting an essential variable.

This examination venture presented another technique for highlight having bunch structure called effective gathering highlight choice (EGFS). This depends on online gathering highlight determination however rather online strategy we have utilized a disconnected from the net technique for highlight choice. We additionally give the writing audits on existing technique. We separated the proficient gathering highlight determination into two phases, i.e. intra bunch highlight choice and bury bunch highlight determinations. In bury bunch highlight choice uses weighted common data and acquaint the meager gathering tether with minimize the repetition in intra bunch determination. The intra bunch highlight choice successfully ready to choose discriminative element, in this stage every element is assessed exclusively. Entomb bunch highlights determinations control the minimization and reconsider the elements. We





ISSN 2348 - 8034 Impact Factor-4.022

have likewise shown the examination on a few UCI benchmark information sets. This builds the characterization exactness and demonstrates the adequacy of our strategy.

The trial calculations of EGFS show the upside of utilizing highlight choice technique. Likewise it gives great result in selecting ideal element subset from a gathering of elements.

#### REFERENCES

- 1. X. Wu, X. Zhu, G.Q. Wu, and W. Ding, "Data mining with big data," IEEE Transactions on Knowledge and Data Engineering, vol. 26, no. 1, pp. 97–107, 2014.
- 2. Guyon and A. Elisseeff. "An introduction to variable and feature selection," Journal of Machine Learning Research, 3:1157–1182, 2003
- 3. Daphne Koller, Mehran Sahami, "Toward Optimal Feature Selection," Computer Science Department, Stanford University, Stanford, CA 94305-9010.1996
- 4. Haiguang Li, Xindong Wu, Zhao Li, Wei ding "Group feature selection with streaming features," IEEE 13th international conference on data mining. 2013
- 5. Jennifer G. Dy, Carla E. Brodley "Feature Selection for Unsupervised Learning," Journal of Machine Learning Research, 845–889.2004
- 6. H. Liu and H. Motoda, "Computational methods of feature selection," CRC Press, 2007.
- 7. L. Yu and H. Liu, "Efficient feature selection via analysis of relevance and redundancy," The Journal of Machine Learning Research, vol. 5, pp. 1205–1224, 2004.

